# Government or Donor: The Budget for HIV/AIDS Control and Financial Commitment in Bandung City, Indonesia

Indra Y Mambea<sup>1,2\*</sup>, Rozar Prawiranegara<sup>2,3</sup>, Febrina Maharani<sup>2,3</sup>, Jorghi Vadra<sup>1,2</sup>, Adiatma Y M Siregar<sup>1,2,4,5</sup>, Leon Bijlmakers<sup>2,6</sup>

<sup>1</sup>Center for Economics and Development Studies, Department of Economics, Faculty of Economics and Business, Universitas Padjadjaran, Bandung, Indonesia, <sup>2</sup>HIV/AIDS Priority Setting Involving Stakeholder Using Multiple Criteria, Universitas Padjadjaran, Bandung, Indonesia, <sup>3</sup>Research Center for Care and Control of Infectious Disease, Universitas Padjadjaran, Bandung, Indonesia, <sup>4</sup>Center for Health Technology Assessment, Universitas Padjadjaran, Bandung, Indonesia, <sup>5</sup>West Java Development Institute, Universitas Padjadjaran, Bandung, Indonesia, <sup>6</sup>Department for Health Evidence, Radboud University Medical Centre, Niimegen, Netherlands

#### **Abstract**

The number of HIV/AIDS cases in Indonesia has steadily increased since 1987. West Java Province, especially Bandung City, had the highest HIV/AIDS cases among other districts/cities in 2016. Some stakeholders' interventions overlap with others, leading to inefficient use of the limited government budget and flattening international donor funding. This study aimed to estimate the HIV/AIDS budget in Bandung City and then segregate the share of the budget by funding source and objectives. This study was a part of the Priority Setting Involving Stakeholder Using Multiple Criteria (PRISMA) project in 2017 to prioritize HIV/AIDS interventions knowing that Bandung City had the highest HIV/AIDS cases. Data from several institutions and relevant budget allocations were obtained before (2016) and after (2018-2019) the PRISMA project. HIV/AIDS control programs in Bandung City largely depend on international funding: 49% in 2016 (~USD208,898), 85% in 2018 (~USD386,132), and 71% in 2019 (~USD389,943) for a total of ~USD1,433,216. The largest budget was allocated to core interventions, with prevention dominating the budget since 2018. The budget allocated for prevention increased significantly from 2016-2019, most likely under the influence of the PRISMA project.

Keywords: budget, HIV/AIDS, institutions, interventions

#### Introduction

The number of HIV/AIDS cases in Indonesia has steadily increased since 1987. West Java, the country's most populous province, is ranked third highest among 34 provinces in Indonesia regarding the number of diagnosed accumulated HIV/AIDS cases. Bandung, the capital city of West Java, has the province's highest number of HIV/AIDS cases, with 3,116 cumulative cases reported in 2019. With a large and dense population (>2.5 million people), Bandung City is at risk of experiencing an ever-increasing number of HIV/AIDS cases.

Different stakeholders carry out various interventions to control HIV/AIDS in Bandung City. By the time this study was conducted, multiple Bandung City government agencies had implemented HIV/AIDS programs for particular purposes: providing medicines, diagnostics, prevention programs, and economic mitigation. Non-governmental organizations (NGOs) actively reach out to marginalized key populations (e.g., sex workers, transgender people), addressing stigmatization and advocating.<sup>5,6</sup> Universities have conducted operational studies,

such as experimental treatments or models for school health promotion programs.<sup>7,8</sup> Some of these interventions overlap with others, leading to inefficient use of the limited government budget and flattening international donor funding.

The National AIDS Spending Assessment (NASA) report shows and analyses HIV/AIDS programs and intervention expenditures carried out by public and international partners. However, the report does not provide data at the city level and only estimates budgets at the provincial level. Differing contexts among settings have prompted tailored HIV/AIDS programming suited to each city and district because the Indonesian Ministry of Health supports the distribution of HIV/AIDS drugs in the country, and decentralized cities and districts focus on social and behavioral interventions. Moreover, key populations can benefit from non-HIV/AIDS programs not included in NASA reports, such as poverty reduction programs. Some spending for HIV/AIDS-related comorbidities among key populations is melded into seemingly non-HIV/AIDS-related health programs, making expense

Correspondence\*: Indra Y Mambea, Center for Economics and Development Studies, Department of Economics, Faculty of Economics and Business, Universitas Padjadjaran, Sumedang Regency, West Java, Indonesia 45363, E-mail: indrayudha134@gmail.com, Phone: +62-24-204510

Received: January 29, 2023 Accepted: May 10, 2023 Published: May 30, 2023 tracking a challenge.<sup>9</sup> Financial support is an important element in HIV/AIDS prevention intervention, <sup>10,11</sup> and proper budget tracking to estimate actual amounts allocated by the government is needed to monitor its political commitment to HIV/AIDS issues and assess its sustainability.<sup>12</sup>

The Priority Setting Involving Stakeholder Using Multiple Criteria (PRISMA) project was established in 2017 to support the priority setting of HIV/AIDS prevention activities in Bandung City for greater efficiency and organization. An investment case analysis was conducted as part of the situational and response analysis for this project. 13 Such information is necessary to evaluate the current budget allocation and may serve as crucial input for policy revision. This study had two purposes: first, the study estimated the total HIV/AIDS budget based on the nature of the interventions/program and funding source; and second, the study analyzed the interventions and budget data in 2016, 2018, and 2019, and observe the changes in prioritization. This study was unique as the approach could identify the budget allocated for HIV/AIDS, even if the programs or interventions did not explicitly state that they aimed for the disease. As such, this study could comprehensively picture the budget allocated for HIV/AIDS.

#### Method

The PRISMA project implemented a joint planning and priority-setting exercise for Bandung City HIV/AIDS stakeholders. The project used evidence-informed deliberative processes, which combined the multi-criteria decision analysis (MCDA) and accountability for reasonableness framework.<sup>13</sup> Combining the two emphasized a fair and rational process, allowing for more consensus in decision-making. The MCDA has proven useful in ranking interventions based on performance criteria. 14 In terms of controlling HIV/AIDS, this approach can increase collaboration among stakeholders in responding to the epidemic to identify the budget spent on interventions related to HIV/AIDS and observe the changes in spending and prioritization. Therefore, this study developed a method called Budget Tracking, which was generally defined as recording and analyzing the revenue and spending of institutions over a given period to increase the transparency of fiscal data. 15-17

Budget tracking is a refined investment case study that classifies the type of budget, funding sources, beneficiaries, and expected outcomes through budget analyses and in-depth interviews with program implementers. The aim was to consider HIV/AIDS interventions not explicitly specified in HIV/AIDS implementation reports, such as the NASA report focusing on targeted people living with HIV/AIDS (PLWHA) and HIV-impacted communities.<sup>13</sup> To trace all interventions and budgets related to

HIV/AIDS, this study began by identifying institutions and organizations that were tasked with or potentially have contributed to HIV/AIDS control based on available reports and suggestions from the Bandung City AIDS Commission, Health Office, and Regional Secretariat in Social Welfare Sector in 2016. A total of 11 government agencies and seven NGOs in Bandung City were included in this study, of which the activities and budgets were analyzed between July 2016 and December 2019. Staff members and program managers in relevant government agencies and NGOs were interviewed about their HIV/AIDS-related activities. Interventions and/or programs were grouped into several funding classifications, such as funding source and allocation and intervention design and outcomes (Table 1).

The data processing and analysis were divided into several steps. First, stakeholders or institutions related to HIV/AIDS interventions were identified through discussions with the Bandung City AIDS Commission. Second, the budget percentages allocated for HIV/AIDS-related interventions were calculated based on the total allocation of funds devoted to activities related to HIV/AIDS. Fund allocation was based on the unit cost of each activity and resources used, which were obtained based on the number of beneficiaries, working hours, and percentage of use. This approach was similar to that applied in the micro-costing analysis. 18 Third, several groups of interventions were identified based on their program outcomes: health promotion, prevention, diagnostic, treatment, and impact mitigation. 19 Fourth, the group of interventions was further differentiated into several categories to observe the type of the interventions being implemented: a) the source of funding, categorized as donor or government; b) specific or integrated interventions, "specific" if it was aimed only at an HIV/AIDS program and as "integrated" if the delivery of the HIV/AIDS program was integrated with programs/services for other diseases; and c) core and support interventions, <sup>20-23</sup> core interventions were the main activities directly targeted at the beneficiaries, while support interventions were supplemental to core activities such as meetings and training. Last, the data were observed and analyzed concerning the changes in the allocated budget within the context of budget spending and prioritization.

This study complied with all administrative requirements for government agencies' financial reports. The surveys were conducted before (2016) and after (2018-2019) the PRISMA project to observe the changes in priority setting among the government agencies and NGOs (data collection was not conducted in 2017 to allow stakeholders to implement the results of PRISMA project implementation for prioritizing the interventions in 2018 and 2019). All budgets were calculated in Indonesian Rupiah (IDR) and converted to United States Dollars

Table 1. HIV Intervention Budget Categorization Based on Indonesian Ministry of Health Regulations on HIV/AIDS Control

Variable	Category	Classification	Description or Example
Funding source and allocation	Funding source	Donor	International organization, grants, corporate social responsibility funds, humanitarian aid, alms
		Government	National, provincial, city, or district entities
	Service integration	HIV/AIDS specific integrated	Budget fully allocated for HIV/AIDS intervention
			Partial allocation or resource sharing with HIV/AIDS-related activities
	Program naming	HIV/AIDS explicit	Mentioned "HIV" or "AIDS" in its formal budget report
		HIV/AIDS implicit	No "HIV" or "AIDS" or other related terms were mentioned in its
			formal budget report
Intervention design and outcomes	Intervention focus	Core	Activity targets beneficiaries directly
		Support	Activity aims at improving systems and quality of service
	Core program outcome	Health promotion	Information, education, and communication or campaign
		Prevention	Measures to reduce transmission among the key population or those at risk
		Diagnostic	HIV test, CD4 test, viral load test
		Treatment	Provision of clinical and or sociopsychological support for HIV/AIDS patients
		Mitigation	Socioeconomic support for PLWHA and their affected families
	Supporting activities	Advocacy	Development of policies and regulations
		Coordination	Meetings and communication
		Equipment	Medical instruments
		Infrastructure	Buildings and facilities
		Incentive	Human resource expenses and incentives
		Supplies	Perishables, medicines, reagents
		Training	Capacity buildings and workshops
		Survey/surveillance	Data collection for key population and service coverage estimates
		Monitoring and evaluation	Field visitation, supervision, and technical assistance

Note: PLWHA = People Living with HIV/AIDS

(USD) using the 2016 Bank of Indonesia exchange rate of IDR14,237/USD. All authors reviewed all the interview results, and disagreements were resolved through discussion. However, this rarely occurred as the results were quite straightforward and in line with the function of each institution. To minimize possible bias, the Bandung City AIDS Commission determined the proper institutions to be interviewed. It was later confirmed by Bandung City Health Office and Regional Secretariat in Social Welfare Sector.

# Results

HIV/AIDS stakeholders implemented HIV/AIDS interventions based on their organization's tasks and capacities. Tables 2 and 3 show the interviewed government agencies and NGOs, as well as their task description, examples of interventions, and year of implementation to ensure that such institutions are relevant to be interviewed. The figures show the result of the interview in the form of Budget Tracking results.

Several agencies, such as the Health Office, Social Office, Population Control and Family Planning Office, and Bandung City AIDS Commission, were given specific tasks in HIV interventions. The examination revealed HIV programs at every agency implemented from previously unidentified non-health-related sectors, although inconsistently. For instance, in 2019, the Communication

and Information Technology Office allocated a budget to promote HIV/AIDS prevention through public radio. The Population Control and Family Planning Office was no longer intervening because of the transfer of management of HIV/AIDS control within the households to the Bandung City AIDS Commission. In contrast, the National Unity and Politics Agency no longer delivered interventions on HIV/AIDS because its focus shifted to early drug use prevention among adolescents.

Interventions implemented by NGOs were more consistent over the years, and they were designated unequivocally to indicate their HIV/AIDS program activities and targets. Most NGOs whose representatives were interviewed were implementors of, or even initiated by, the Global Fund programs, except for the last NGO because it focused on overcoming cases of sexual violence against children that were not specific to HIV/AIDS. International funding allows NGOs to undertake activities to benefit key populations and PLWHA.

However, these NGOs and their activities were highly susceptible to the volatility of international funding, to change policies at the national and provincial levels, and to policy recommendations from regional stakeholders. Shifts in activity implementation also occurred within NGOs. Of the seven surveyed NGOs, only five consistently delivered HIV/AIDS control activities in 2016, 2018, and 2019. One NGO stopped implementing HIV

Table 2. Interventions Delivered by the Government Agencies

Agency	Task Description	Example of Intervention	Year of Implementation
Communication and Information Technology Office	Organizing public relations tasks of the city government, managing communication technology and infrastructure, and assisting in public information dissemination.	IEC on HIV through public radio	2019
Population Control and Family Planning Office	Developing policies and implementing programs on population control and family planning.	IEC through peer group discussion for teenagers and school-based. This activity promoted adolescent health and delivered an understanding of HIV/AIDS risk to approximately 500 students across the city.	2016
Health Office	Developing policies and implementing programs on disease control, environmental health, and management of health services.	HIV/AIDS service monitoring and evaluation regularly and training for health service workers by inviting experts for better health service workers and HIV/AIDS assistance volunteers.	, 2016, 2018, and 2019
Youth and Sports Office	Developing activities and implementing programs on youth empowerment, promoting sports activities, and talent development.	IEC through youth art performance	2016, 2018, and 2019
Education Office	Developing technical policies, monitoring and evaluating the quality of education in the field of primary and secondary education.	A program called "HEBAT" (comprehensive drugs and IEC on HIV/AIDS for junior high school students)	2016, 2018, and 2019
Social Office	Developing policies and implementing programs in the area of social rehabilitation, social protection and empowerment, and poverty eradication.	Vocational training for PLWHA	2016, 2018, and 2019
The National Unity and Politics Agency	Providing guidance and assisting registration for regional NGOs and ensuring alignment of city-level community activities with national and regional values.	IEC of drugs and HIV/AIDS prevention for students and the general public.	2016
Municipal Police	Assisting the regional head in enforcing regional regulations and maintaining public order.	IEC for the prevention of prostitution and drug and alcohol misuse.	2016, 2018, and 2019
Manpower Office	Developing and implementing policies on human resources empowerment and protection, industrial relation, and capacity building.	Anti-stigma and discrimination policy advocacy in workplaces.	2016, 2018, and 2019
Regional secretariat in Social Welfare Sector	Coordinating and facilitating programs across government agencies in the areas of religious affairs, education, youth empowerment, and social welfare.	IEC on HIV/AIDS for the general population, includin vulnerable families. Act the regional government repre- sentation to hold a workshop containing content about the risks of HIV/AIDS and its transmission, which will be delivered to officers in 22 subdistricts.	and 2019
Bandung City AIDS Commission	Coordinating, managing, monitoring, and evaluating the implementation of HIV/AIDS control at the city level	HIV/AIDS stakeholder coordination meetings, AIDS Day commemoration.	2016, 2018, and 2019

Notes: IEC = Information, Education, and Communication, PLWHA: People Living with HIV/AIDS, NGOs = Non-governmental Organizations

control activities as it shifted its focus to tuberculosis control. Another NGO started implementing HIV-related activities in 2018 and 2019 based on a recommendation from the Bandung City AIDS Commission.

Decentralization has allowed regional governments to provide more fiscal space to allocate a budget for epidemics representing a national emergency, such as HIV/AIDS. In addition, international donors and Bandung City Government's actual budget for HIV allocated in 2016, 2018, and 2019 were USD430,596; USD456,663; and USD545,958; respectively. In 2016 donors contributed only 49% (USD208,898), while in 2018, it made up 85% (USD386,132), and in 2019 accounted for 71% (USD389,943). Overall, the budget increased from 2016 to 2019.

The funding for HIV programs in Bandung City was dominated by government agencies (2016) and donors (2018-2019). The donor funds were channeled mostly through NGOs, although donors also contributed to programs implemented by government agencies, such as the

Health Office and the Bandung City AIDS Commission. In total, investments in prevention activities increased from 2016 to 2018, with the government taking over the funding in 2019 for several prevention activities that were previously donor-funded. In addition to prevention, treatment, and health promotion programs, PLWHA received increased funding from donors and the government in 2019.

The government agencies' budget dropped from USD221,698 in 2016 to USD70,531 in 2018 before increasing to USD156,015 in 2019. Changes in the government budget were attributed to a major shift in the tasks and responsibilities of government offices, as mandated by the mayor: donors funded all NGOs but some government agencies, such as the Health and Education Offices. The government's HIV budget dropped in 2018 because of a major policy shift regarding the tasks and responsibilities of the government agencies, as mandated by the mayor, although the budget increased in 2019.

In terms of integration between HIV/AIDS and other

Table 3. Interventions Delivered by Non-Governmental Organizations

NGO and Target Population	Role	Example of Intervention	Active Year
NGO that targets PLWHA and women impacted by HIV/AIDS	Providing psychological, socioeconomic, and spiritual assistance for PLWHA and women impacted by HIV/AIDS.	Psychosocial assistance visits for PLWHA	2016, 2018, and 2019
NGO that targets IDUs and MSM	Providing outreach and HIV/AIDS prevention services for IDUs and MSM.	Outreach visits for IDUs and MSM	2016, 2018, and 2019
NGO of community clinic specializing in services for key populations	Key-population-friendly clinic providing various health services, particularly related to HIV/AIDS, STI, and reproductive health.	Mobile VCT	2016, 2018, and 2019
Religion-based NGO that targets TB-HIV care	Organizing community-based efforts for TB-HIV.	TB-HIV IEC, TB-HIV community health worker training	2016
NGO that targets transgender	Promoting non-discrimination for transgender people through advocacy and empowerment programs, includ- ing health-related IEC and support activities.	Outreach for transgender peer counseling through a hotline number	2016, 2018, and 2019
NGO that targets IDUs and PLWHA	Providing HIV/AIDS prevention services and empowerment programs for IDUs and PLWHA.	Peer support for PLWHA, a sports training camp for IDUs and PLWHA	2016, 2018, and 2019
NGO that targets marginalized groups in society	Strengthening the capacity of marginalized groups to overcome barriers in accessing education, economic, and legal assistance.	Social inclusion program for underaged prostitutes	2018 and 2019

Notes: IEC = Information, Education, and Communication, PLWHA: People Living with HIV/AIDS, NGOs = Non-governmental Organizations, IDU = Injection Drug User, MSM = Men who have Sex with Men, STI = Sexually Transmitted Infections, VCT = Voluntary Counseling and Testing, TB-HIV = Tuberculosis in relation to HIV.

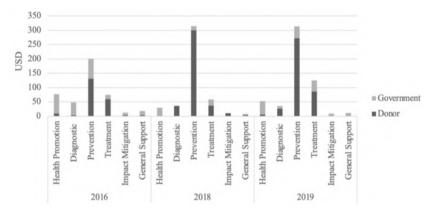


Figure 1. Donor and Regional Government Budget on HIV/AIDS Control in 2016, 2018, and 2019

programs, most HIV/AIDS programs were categorized as "specific," e.g., funding was channeled specifically for programs delivering HIV/AIDS content/services without any integration into other programs (Figure 1). Although government funding in 2016 was more evenly split between HIV/AIDS-specific and integrated programs, the funding was channeled more toward HIV-specific programs in the following years. A similar trend favoring HIV/AIDS-specific programs was also observed in the donor-funded programs, particularly in 2019 (Figure 2).

Figure 3 shows budget segregation based on core and support interventions. The core intervention budget shared more than 75% of the total budget during the 3-year observation period, indicating that more was allocated for interventions that directly target beneficiaries.

Of this allocation, NGOs were able to engage in a steady budget for core interventions. In contrast, the government reallocated budget from core interventions in 2016 to support activities, such as coordination meetings and training, including those conducted by the Bandung City AIDS Commission in 2018 and 2019.

The prevention and treatment budgets increased after 2016. The increase in the prevention budget was mostly related to increased human resource spending for outreach to injectable drug users. In 2019, the budget for health promotion was increased from USD29,829 in 2018 to USD52,082 in 2019 because of bigger attention from the Education Office to providing HIV/AIDS education at the junior high school level. In addition, diagnostics and mitigation were slightly reduced because the

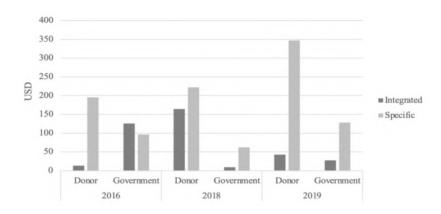


Figure 2. Share of Specific and Integrated Interventions by Source of Funding in 2016, 2018, and 2019

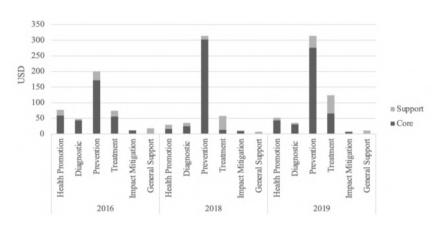


Figure 3. Core and Support by Category 2016, 2018, and 2019

social office was no longer conducting outreach for HIV/AIDS-positive homeless people.

#### Discussion

The results of this study highlighted the changes in HIV/AIDS control budget share in 2016, 2018, and 2019 at the government agencies' level. It was observed that the budget allocated for prevention significantly increased after the PRISMA project in 2017, which may suggest a priority change after the project implementation. Other findings indicated that donor funding consistently dominated the HIV/AIDS interventions budget, with prevention and treatment interventions having the highest share in 2018 and 2019 and budgets mostly spent on core interventions. Several inferences stand out based on these observations.

First, international donors consistently dominate the HIV/AIDS budget in Bandung City. This pattern also applies at the national level and to most low- and middle-income countries.<sup>24</sup> To taper off from international fund-

ing dependency, the government should start investing in interventions targeting key populations, such as IDUs, transgender people, and sex workers. Indeed, sustainable domestic funding is required to attain a robust response to the HIV/AIDS epidemic. 12 According to Piot, et al., ideally, such a transition "should include the following elements: duration of about five years; key financing or high-level political signees; clear and measurable financial targets (for donors and governments); economic and epidemiological data; costed HIV/AIDS strategies and trusting dialogue; reliable monitoring and evaluating systems; and binding incentives (penalties and rewards)."25 These factors are important because donor withdrawal may influence the retention of those on treatment without proper planning and financing by the regional government.

Increased opportunity costs also are possible as financing is redirected from other crucial sectors to control the HIV/AIDS epidemic to compensate for the withdrawal.<sup>26</sup> In this context, the transition to relying more

on the regional budget can be made by the government's implementation of the interventions or channeling funds through NGOs. Budget tracking provides an overview of allocations to anticipate funding overlaps and conflicts of interest. However, accessing government institutional budgets is difficult because of rigid protocols following the regulations. Public sector funding is limited, and competition occurs among diverse sectors.<sup>27</sup>

This study found a similar situation in Bandung City, mostly because the government agencies aimed not only at HIV/AIDS reduction, but also at implementing various other programs. Reallocating government funding to HIV/AIDS control programs/interventions implemented by either government or NGOs would require a specific process. In this case, putting the time frame suggested by Piot, *et al.*, into an overall transition plan is important.<sup>25</sup> Alternatively, increasing the HIV/AIDS control budget can be achieved by developing innovative and sustainable funding mechanisms.<sup>28</sup> Indeed, based on one of our focus group discussions (FGDs), rearranging the budget allocation among posts is more feasible for developing an effective HIV/AIDS control budget while not necessarily increasing the budget itself.

In terms of the NGOs' role, although they are important in outreach, counseling, and support for PLWHA, most NGOs in this study were funded by foreign donors who supported programs within a period. Thus, the sustainability of the interventions is at stake.<sup>29</sup> There is a legal limitation for NGOs to receive government funding regularly, and even the sum will not be comparable to the donor funding. Also, the administration for regional funding is potentially daunting for key populations.<sup>30,31</sup>

Second, funding for most HIV/AIDS programs, both by the donors and the government, was still fragmented. The funding was mostly aimed at financing a single HIV/AIDS service/program instead of supporting integration with other relevant services. This pattern contrasts with major global guidelines that advocate integrating HIV/AIDS responses into broader health programs and services.<sup>32</sup> Among the suggested programs and services are those for tuberculosis, sexual reproductive health, 33 and even non-communicable diseases, such as cardiovascular disease, diabetes, and hypertension.<sup>34</sup> Such integration will enhance the impact and efficiency of the HIV/AIDS responses and strengthen person-centered care by addressing the broad health needs of PLWHA.<sup>32,33</sup> Integration of HIV and other services, such as immunization,<sup>35</sup> is also expected to reduce stigma and improve patient access to services.

Third, the share of the budget spent on core interventions consistently dominated over the years. After implementing the PRISMA project to prioritize interventions, the budgeting patterns of government institutions and NGOs showed some change, with the prevention budget

significantly increasing in 2018 and remaining high in 2019. Although it cannot be claimed that this change is solely because of PRISMA, the project has likely had some role. The interviews result during data collection confirmed this finding, in which most government office and NGO representatives stated that the prioritization process of the PRISMA project influenced to some degree the decision to prioritize prevention and outreach. This development is important in the face of the prevention crisis as a result of interventions not being provided adequately and intensively enough and possibly not reaching the necessary individuals.<sup>36</sup> Such neglect may result in a rebound of the epidemic and catastrophic consequences, especially in the key populations.<sup>35</sup>

However, implementing, monitoring, and evaluating HIV prevention interventions properly requires systematic data collection and analysis, and clear target outcomes. 35,36 Indeed, prevention interventions can have a maximum impact only if they are prioritized and made available without stigma and discrimination to those in need.<sup>37</sup> A prevention cascade adapted to the national/regional context would help design clear prevention interventions and measure their performance.<sup>38</sup> This study performed an approach that relies heavily on interviews to provide a detailed budget composition, which was resource-heavy and time-consuming. This study successfully discovered activities that contribute to HIV control previously uncovered with other methods, such as NASA. It relies on accounting work, which tends to involve the regional budget office skimming for HIV/AIDS-related words in the budget reports.

This HIV/AIDS investment case analysis has limitations stemming from the inquiry's nature. First, this study did not anticipate the high turnover of program managers, especially in government agencies. In some agencies, data is only obtained from budget planning documents or estimations instead of the actual budget realization. Second, the investment case study did not include expenditures at health units such as hospitals and primary health care. Health units do not have enough decision space to determine their budget and tend to offer routine interventions, such as testing, antiretroviral therapy, or inpatient care. This study's analysis aimed to advocate for the equitable use of available resources; thus, it was more relevant to target organizations with flexibility in determining their programs.

### Conclusion

In this study, a comprehensive HIV/AIDS budget is examined in Bandung City. The method has yielded a comparatively detailed estimate, based not only on the name of the intervention but also on its aim (even if the term "HIV/AIDS" is not specifically within the name of the intervention). Throughout 2016, 2018, and 2019, the

budget allocated for prevention increased significantly, most likely under the influence of the PRISMA project. Despite a decrease in government funding between 2016 and 2018, this shift holds promise for reducing HIV infection, issues such as a persistently large share of donor funding for HIV/AIDS, as well as the more fragmented design of the HIV/AIDS interventions (as opposed to their integration with other programs), should be addressed to ensure sustainability.

#### Abbreviations

NGO: Non-governmental Organization; NASA: National AIDS Spending Assessment; PRISMA: Priority Setting Involving Stakeholder Using Multiple Criteria; MCDA: Multi-criteria Decision Analysis; PLWHA: People Living with HIV/AIDS; IEC: Information, Education, and Communication; IDU: Injection Drug User; MSM: Men who have Sex with Men; STI: Sexually Transmitted Infections; VCT: Voluntary Counseling and Testing; TB-HIV: Tuberculosis in relation to HIV.

#### **Ethics Approval and Consent to Participate**

Ethical approval was obtained from the Health Research Ethics Committee of the Faculty of Medicine of Universitas Padjadjaran, number 439/UN6C1.3.2/KEPK/PN/2016 as a part of a larger study of HIV Priority Setting Involving Stakeholders and Using Multiple Criteria.

#### **Competing Interest**

The authors declare that there are no significant competing financial, professional, or personal interests that might have affected the performance or presentation of the work described in this manuscript.

#### Availability of Data and Materials

All budget tracking data related to HIV/AIDS calculation generated or analyzed during the current study are available from the corresponding author on reasonable requests.

## **Authors' Contribution**

IYM designed and led the study, organized data collection, analyzed overall data, and prepared and wrote the manuscript. RP and FM designed the study, analyzed data collection, and prepared the manuscript. JV assisted in developing questionnaires and conducted field surveys while contributing to the writing process. AYMS supervised the study, supported data interpretation and analysis, and took part in the writing of the manuscript. LB provided the final input to the data analysis and manuscript writing. All authors read and approved the final manuscript.

#### Acknowledgment

The authors acknowledge Radboud University's support under the PRISMA Project, Sis Silvia Dewi from the Bandung City AIDS Commission as well as the staff, Susi Darsiti from Bandung City Regional Secretariat in Social Welfare Sector, Fida Purwati from Bandung City Development Planning and Research Office, and all government agencies and NGOs for their valuable contribution.

#### References

- Gedela K, Wirawan DN, Wignall FS, Luis H, Merati TP, Sukmaningrum E, et al. Getting Indonesia's HIV epidemic to zero? One size does not fit all. Int J STD AIDS. 2021; 32 (3): 290-299. DOI: 10.1177/0956462420966838
- Badan Pusat Statistik. Statistik Indonesia 2018: Statistical Yearbook of Indonesia. Jakarta: Badan Pusat Statistik: 2018.
- Kementerian Kesehatan Republik Indonesia. Laporan Perkembangan Kasus HIV/AIDS dan PIMS Triwulan I Tahun 2022. Jakarta: Kementerian Kesehatan Republik Indonesia; 2022.
- 4. Badan Pusat Statistik. Provinsi Jawa Barat dalam Angka 2021. Bandung: Badan Pusat Statistik; 2021.
- Kimera E, Vindevogel S, Reynaert D, Justice KM, Rubaihayo J, De Maeyer J, et al. Experiences and effects of HIV-related stigma among youth living with HIV/AIDS in Western Uganda: A photovoice study. PLoS One. 2020; 15 (4): e0232359. DOI: 10.1371/journal.pone.0232359
- Jacobi CA, Atanga PN, Bin LK, Fru AJC, Eppel G, Mbome VN, et al.
   "My Friend with HIV Remains a Friend": HIV/AIDS Stigma
   Reduction through Education in Secondary School-A Pilot Project in
   Buea, Cameroon. J Int Assoc Provid AIDS Care. 2020;
   19:2325958219900713. DOI: 10.1177/2325958219900713
- Lucero JA. Raising HIV and AIDS Awareness: A Health Promotion Program for Accountancy and Business Management Students of Congressional National High School. In: CEBU International Conference on Studies in Arts, Social Sciences and Humanities (SASSH-17); 2017; Cebu, Philippines. p. 112-119. DOI: 10.17758/uruae.uh0117446
- Winarti Y, Ernawati R. Effectiveness of Peer Education Method in Increasing Knowledge and Attitude Towards HIV/AIDS Prevention among Students in Samarinda. IJNP. 2019; 3 (2): 105-110. DOI: 10.18196/iinp.32100
- Nadjib M, Megraini A, Ishardini L, Rosalina L. National AIDS Spending Assessment 2011-2012. Jakarta; 2013.
- Tucker JD, Tso LS, Hall B, Ma Q, Beanland R, Best J, et al. Enhancing Public Health HIV Interventions: A Qualitative Meta-Synthesis and Systematic Review of Studies to Improve Linkage to Care, Adherence, and Retention. EBioMedicine. 2017; 17: 163-171. DOI: 10.1016/j.ebiom.2017.01.036
- 11. Bezabhe WM, Chalmers L, Bereznicki LR, Peterson GM, Bimirew MA, Kassie DM. Barriers and facilitators of adherence to antiretroviral drug therapy and retention in care among adult HIV-positive patients: A qualitative study from Ethiopia. PLoS One. 2014; 9 (5): e97353. DOI: 10.1371/journal.pone.0097353
- Ávila C, Loncar D, Amico P, De Lay P. Determinants of government HIV/AIDS financing: A 10-year trend analysis from 125 low- and middle-income countries. BMC Public Health. 2013; 13: 673. DOI:10.1186/1471-2458-13-673
- Prawiranegara R, Maharani F, Siregar AYM. Report on the Implementation of the MCDA Method Using Accountability for Reasonability. Bandung; 2017 unpublished report.
- 14 Marsh K, Goetghebeur M, Thokala P, Baltussen R, editors. Multi-Criteria Decision Analysis to Support Healthcare Decisions. Springer; 2017. DOI: 10.1007/978-3-319-47540-0

- Bekaroo G, Sunhaloo S. Intelligent Online Budget Tracker. In: Computer Science and IT Education Conference; 2007; New York; p. 111-124
- Abdellatif L, Hassan M, Youssef N, Zaky M. Fiscal transparency puzzle and electoral institutions: Applying a 3Ds approach for tracking the action cycle in Egypt. J Legis Stud. 2016; 22 (3): 424-444. DOI: 10.1080/13572334.2016.1202646
- Schiavo-Campo S. Government Budgeting and Expenditure
   Management: Principles and International Practice. 1st ed. New York:
   Routledge; 2017.
- Drummond MF, Sculpher MJ, Claxton K, Stoddart GL, Torrance GW. Methods for the Economic Evaluation of Health Care Programmes.
   4th ed. Oxford: Oxford University Press; 2015.
- Menteri Kesehatan Republik Indonesia. Peraturan Menteri Kesehatan Republik Indonesia Nomor 21 Tahun 2013 Tentang Penanggulangan HIV dan AIDS. Jakarta: Kementerian Kesehatan Republik Indonesia; 2013
- Frieden TR, Foti KE, Mermin J. Applying Public Health Principles to the HIV Epidemic--How Are We Doing? N Engl J Med. 2015; 373 (23): 2281-2287. DOI: 10.1056/NEJMms1513641
- Threats M, Brawner BM, Montgomery TM, Abrams J, Jemmot LS, Crouch PC, et al. A Review of Recent HIV Prevention Interventions and Future Considerations for Nursing Science. J Assoc Nurses AIDS Care. 2021; 32 (3): 373-391. DOI: 10.1097/JNC.00000000000000246
- McNabb SJ, Chungong S, Ryan M, Wuhib T, Nsubuga P, Alemu W, et al. Conceptual framework of public health surveillance and action and its application in health sector reform. BMC Public Health. 2002; 2: 2. DOI: 10.1186/1471-2458-2-2
- Xiong W, Lv J, Li L. A survey of core and support activities of communicable disease surveillance systems at operating-level CDCs in China. BMC Public Health. 2010; 10: 704. DOI: 10.1186/1471-2458-10-704
- 24. Katz I, Routh S, Bitran R, Hulme A, Avila C. Where will the money come from? Alternative mechanisms to HIV donor funding. BMC Public Health. 2014; 14: 956. DOI: 10.1186/1471-2458-14-956
- Piot P, Abdool Karim SS, Hecht R, Legido-Quigley H, Buse K, Stover J, et al. Defeating AIDS—advancing global health. Lancet. 2015; 386 (9989): 171-218. DOI: 10.1016/S0140-6736(15)60658-4
- Remme M, Siapka M, Sterck O, Ncube M, Watts C, Vassall A.
   Financing the HIV response in sub-Saharan Africa from domestic sources: Moving beyond a normative approach. Soc Sci Med. 2016; 169: 66-76. DOI: 10.1016/j.socscimed.2016.09.027

- Haustein E, Lorson PC, Oulasvirta LO, Sinervo LM. Perceived usability of local government (LG) financial statements by local councillors: Comparative study of Finland and Germany. Int J Public Sect Manag. 2021; 34 (4): 441-458. DOI: 10.1108/IJPSM-09-2020-0227
- Olakunde BO, Adeyinka DA, Ozigbu CE, Ogundipe T, Menson WNA, Olawepo JO, et al. Revisiting aid dependency for HIV programs in Sub-Saharan Africa. Public Health. 2019; 170: 57-60. DOI: 10.1016/j.puhe.2019.02.016
- Lazuardi E, Bell S, Newman CE. A 'scoping review' of qualitative literature about engagement with HIV care in Indonesia. Sex Health.
   2018; 15 (4): 283-291. DOI: 10.1071/SH17163
- 30. McGill S. Challenges of NGO-to-state Referral in the Delivery of HIV Prevention Programs in Ukraine Supported by the Global Fund. Cent Asian J Glob Health. 2016; 4 (2): 213. DOI: 10.5195/cajgh.2015.213
- 31. Resubun TF, Darmawansyah, Amiruddin R, Pallutri S, Syafar M. Qualitative analysis of financing HIV and AIDS program in Health Office of Jayawijaya District, Papua Province. Gac Sanit. 2021; 35 Suppl 1: S64-S66. DOI: 10.1016/j.gaceta.2020.12.018
- World Health Organization. Global Health Sector Strategy on HIV 2016-2021. Geneva: World Health Organization; 2016.
- 53. Hope R, Kendall T, Langer A, Bärnighausen T. Health systems integration of sexual and reproductive health and HIV services in sub-Saharan Africa: A scoping study. J Acquir Immune Defic Syndr. 2014; 67 (Suppl 4): S259-70. DOI: 10.1097/QAI.000000000000381
- Haldane V, Legido-Quigley H, Chuah FLH, Sigfrid L, Murphy G, Ong SE, et al. Integrating cardiovascular diseases, hypertension, and diabetes with HIV services: A systematic review. AIDS Care. 2018; 30 (1): 103-115. DOI: 10.1080/09540121.2017.1344350
- Isbell MT, Kilonzo N, Mugurungi O, Bekker LG. We neglect primary HIV prevention at our peril. Lancet HIV. 2016; 3 (7): e284-e285.
   DOI: 10.1016/S2352-3018(16)30058-3
- United Nations Programme on HIV/AIDS. Global AIDS Update 2018:
   Miles To Go--Closing Gaps Breaking Barriers Righting Injustices.
   Geneva: United Nations Programme on HIV/AIDS; 2018.
- Mccarten-gibbs MV, Allinder SM. The Evolution and Future of HIV Prevention Technology - An HIV Policy Primer. Center for Strategic & International Studies; 2019.
- Schaefer R, Gregson S, Fearon E, Hensen B, Hallett TB, Hargreaves JR. HIV prevention cascades: A unifying framework to replicate the successes of treatment cascades. Lancet HIV. 2019; 6 (1): e60-e66.
   DOI: 10.1016/S2352-3018(18)30327-8